


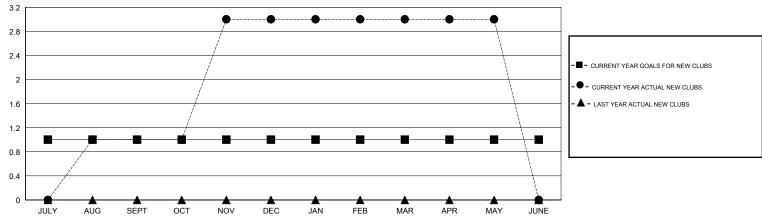
MONTHLY MEMBERSHIP PROGRESS REPORT

District 320 E

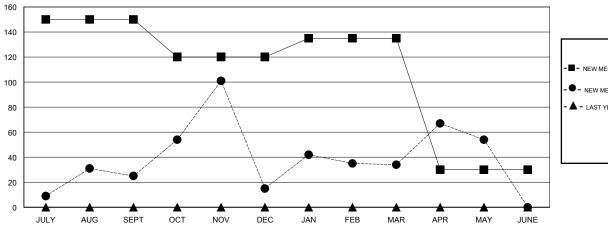
Results as of: 5/31/2017



GOALS AND ACTUAL NEW CLUBS CUMULATIVE



GOALS AND ACTUAL MEMBERS CUMULATIVE



- ■ - NEW MEMBER GROWTH NET GOAL	
- ● - NEW MEMBER GROWTH ACTUAL	
- ▲ - LAST YEAR MEMBERSHIP ACTUAL	

DROPPED CLUBS: 4	
DROPPED MEMBERS	
DECEASED	9
CLUB CANCELLED	30
OTHER	301
TOTAL	340

40 CLUBS OF 60 ADDED 1 OR MORE NEW MEMBERS	GENDER DISTRIE MALE FEMALE	3UTION 1,764 (71.07%) 718 (28.93%)	
CLICK HERE FOR CUMULATIVE	TOTAL FAMILY UNIT MEMBERS		1,538
MEMBERSHIP DATA	FAMILY MEMBERS PAYI	NG HALF	909

DUES